# **Thomasville** Studio

**CABINETRY** 

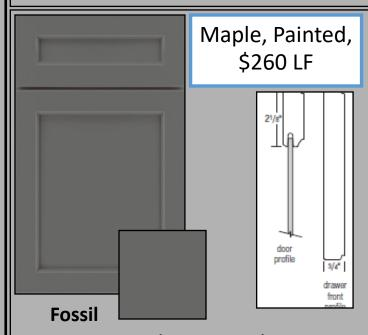


December 2022 Training Agenda

MASTERBRAND

#### Naomi FO Maple Fossil

## 30" Super Cabinet BSC30RP/BSC30PR



341/2" 24" Opening Width Opening Width

- Veneer Flat Panel
- 1 1/4" Full Overlay
- 3/4" Solid Profiled **Drawer Front**
- Optional 5-Piece

- Cabinets utilize 170° hinges. Integrated Quiet Close hinge not included. Premium door mechanism installed.
- Roll trays are full extension side-mounted.
- Each door features a chrome and wood three-tiered rack.
- Door rack width is 9 3/8".
- Door rack depth is 3".
- For sufficient pull-out clearance, 12" of adjacent space is required to open to 170°.
- Quiet Close not included.

**Page 165** 

Pg. 17

Adam Johnson 678-736-9934

**Paul Cunningham** 615-681-2686

Christian Pellage 770-424-7518

cpellage@toddhaley.com

**Ginny Edens** 770-424-7518 gedens@toddhaley.com a modern, vintage vibe cabinetry offering that is exclusive to Home Depot!

## Things I Love About Studio! Mary Edwards HD\_1124 Simpsonville, SC

"I utilize Thomasville Studio for most of my designs because the many options it provides for my customers"

"Nothing is particularly hard if you break it down into small jobs" ~ Henry Ford

### Modifications

#### **DRWTK Toekick Drawer**

Most cabinets with a standard toekick and wall cabinets with ADDTK

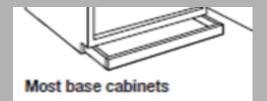
Replaces standard toekick with toekick drawer.

Toekick drawer uses a push to open full extension side

-mount guide, does not have QuietClose feature.

Available on most 21"-24" deep cabinets in 18", 21", 24", 27", 30", 33", and 36" widths that have standard toekick construction.

Front of toekick drawer is unfinished, allow enough toeboard to cover. 1" clearance below toekick drawer. Exterior dimensions of toekick drawer are 3 3/8" tall and 15" or 18" deep.



PG.63

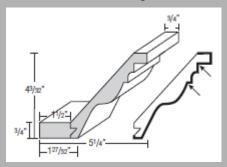
### **Embellishments**

#### **CLTCROWN8**

CLTCROWN8 is one 8' section.

Cleat shipped unattached, can be used for top mount or face frame applications. For top mount applications on stained finishes, it is not recommended to pull the moulding forward with the cleat visible due to possible color variation with the face frame and moulding.

Finished edges indicated by bold lines on side view drawing. Glazed edges indicated by arrows on side view drawing.



PG. 408

Thank you for selling your House Brand, Thomasville Cabinetry! We are your partners to help you with the sale every time! Visit your web page https://www.THAHD.com



